

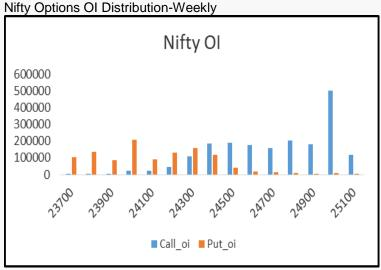
Daily Derivative Report

13TH Aug 2024

Nifty Futures V	iew
Nifty Active Futures	24356.8
Nifty Active Futures OI	13380325
Change in OI	61,275
Premium / Discount	9.80
Inference	Short_Buildup

Volatility						
India VIX Index	15.87					
Nifty ATM Call IV	12.99					
Nifty ATM Put IV	16.55					
PCR Index NIFTY	0.79					
PCR Index BANKNIFTY	0.99					

BankNifty Futures View					
BankNifty Active Futures	50721				
BankNifty Active Futures OI	3132540				
Change in OI	-63,990				
Premium / Discount	143.05				
Inference	Short_Covering				



HIGHLIGHTS:

Nifty Futures closed at 24357 yesterday on a negative note, with a price cut of 0.18% and 0.46% increase in the open interest, indicating a Short Build Up.

It closed at a premium of 10 points compared to its previous day's premium of 34 points.

Bank Nifty closed at 50721 yesterday on a positive note with price gain of 0.29% & 2.00% decrease in open interest indicating Short Covering. It closed at a premium of 143 points compared to its previous day's increase of 90 points.

In Yesterday's Trading Session FII's

Sold Index Futures to the tune of 423 Cr, Sold Index Option worth 5125 Cr.

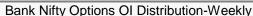
Bought Stock Futures to the tune of 506 Cr,

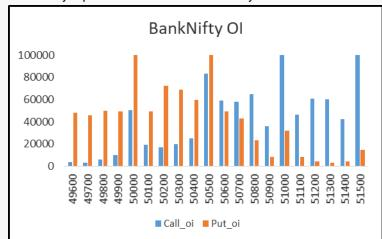
Sold Stock Options to the tune of 792 Cr, Net Sold in the derivative segment to the tune of 5833.49 Cr.

In Cash Segment

FII Sold 4680.51 Cr & DII Bought 4477.73 Cr.

The India VIX index is at 15.87 vs 15.34, ATM CE IV 12.99 & PE IV 16.55





Index options PCR is at 0.79 v/s 0.81 to its previous day closing.

Nifty Put options OI distribution shows that 24000 has the highest OI concentration followed by 24200 and 23800 which may act as support for current expiry.

Nifty Call options OI shows that 25000 has the highest OI followed by 24500 which may act as resistance for current expiry.

BankNifty Put options OI distribution shows that 50000 has the highest OI concentration followed 50500 which may act as support for the current expiry.

BankNifty Call strike 51000 followed by 50500 witnessed significant OI concentration and may act as resistance for the current expiry.

SECURITIES IN BAN PERIOD: ABCAPITAL, ABFRL, BANDHANBK, BIOCON, BSOFT, GRANULES, RBLBANK, INDIACEM, LICHSGFIN, MANAPPURAM, PNB, SAIL, SUNTV, HINDCOPPER, INDIAMART

Stock Futures - Long Build

Symbol	Open Interest	% Chg	Future Price	% Chg
VOLTAS	10869000	20.36%	1588.4	10.58%
COROMANDEL	4862900	8.39%	1733.5	2.08%
ONGC	13089807 5	5.26%	340.25	2.84%
BALRAMCHIN	8944000	4.86%	497.1	0.71%

Stock Futures - Short Build Up

Symbol	Open Interest	% Chg	Future Price	% Chg
SUNTV	11004000	40.21%	815.15	-10.64%
NATIONALUM	72641250	16.22%	174.88	-1.82%
ASTRAL	4174992	12.71%	1942.55	-4.71%
NAVINFLUOR	2013550	5.96%	3481.35	-2.35%



Nifty 50 Open Interest (OI) Dashboard - Support / Resistance

HIGHEST OPEN INTEREST IN NIFTY 50 - STOCKS CE & PE						
NIFTY 50	CE STRIKE	CE OI	CMP	PE Strike	PE OI	
ADANIENT	3200	2323200	3155.5	3000	1715100	
ADANIPORTS	1600	3783600	1506.25	1500	2275200	
APOLLOHOSP	6800	133250	6526.5	6000	82125	
ASIANPAINT	3100	1076400	3057.5	2900	613600	
AXISBANK	1200	6158125	1165.8	1100	1737500	
BAJAJ-AUTO	10000	133650	9722.3	9000	70125	
BAJAJFINSV	1600	819500	1561.25	1500	390500	
BAJFINANCE	7000	822250	6619.55	6500	393375	
BHARTIARTL	1500	3705000	1464.35	1420	1490550	
BPCL	349.5	6334200	334.1	319.5	2845800	
BRITANNIA	6000	261400	5657.5	5700	67600	
CIPLA	1600	1097850	1588.35	1500	621400	
COALINDIA	550	7532700	520.8	500	3397800	
DIVISLAB	5000	400400	4894.6	4500	134400	
DRREDDY	7000	236875	6915.75	6900	245125	
EICHERMOT	5000	356475	4830.6	4800	221025	
GRASIM	2700	863250	2582.3	2500	277500	
HCLTECH	1640	960750	1587.6	1580	353150	
HDFCBANK	1700	15067800	1663.25	1600	4113450	
HDFCLIFE	720	2244000	703.55	700	663300	
HEROMOTOCO	5500	355950	5324.4	5200	147000	
HINDALCO	650	3572800	631	600	2851800	
HINDUNILVR	2800	2066700	2752.4	2700	486000	
ICICIBANK	1220	5189100	1175.35	1150	1608600	
INDUSINDBK	1400	1885000	1356.15	1300	1165500	

HIGHE	ST OPEN INTE	REST IN NIF	TY 50 - STC	CKS CE & P	<u>E</u>
NIFTY 50	CE STRIKE	CE OI	CMP	PE Strike	PE OI
INFY	1900	2740000	1800.8	1700	1438800
ITC	500	14185600	495.45	500	3468800
JSWSTEEL	960	1379025	918.4	900	670950
KOTAKBANK	1800	3095600	1778.5	1800	854800
LT	3800	1369950	3576.7	3500	575850
LTIM	5700	184500	5409.75	5000	78900
M&M	3000	1892800	2725.75	2700	557550
MARUTI	13000	682750	12326.15	12000	251250
NESTLEIND	2500	510800	2480.55	2500	258800
NTPC	430	10611000	402.55	400	3405000
ONGC	350	19005525	340.25	300	5507425
POWERGRID	365	7131600	338.95	340	2862000
RELIANCE	3000	6879750	2920.3	3000	2196750
SBILIFE	1800	553500	1706.95	1600	166875
SBIN	900	13482000	816	800	5249250
SUNPHARMA	1780	3071250	1733.95	1700	1194900
TATACONSUM	1200	1152768	1172.55	1214.9	480624
TATAMOTORS	1200	10011100	1068.6	1000	2705450
TATASTEEL	170	46007500	152.63	150	21989000
TCS	4400	926450	4204.75	4200	511875
TECHM	1560	746400	1514.25	1440	418800
TITAN	3500	1091125	3325.5	3300	362775
ULTRACEMCO	12000	194000	11319.65	11000	67600
UPL	600	2908100	566.55	550	1223300
WIPRO	600	5527500	490.95	500	2695500

Participant wise Change in Open Interest for Today.

PARTICIPANT WISE OPEN INTEREST									
FII	TODAY	PREV DAY	NET	Net 1 Day Ago	DII	TODAY	PREV DAY	NET	Net 1 Day Ago
INDEX FUT	-7222	7384	15055	22277	INDEX FUT	41	-1352	-81501	-81542
INDEX CALL	-54404	19744	164281	218685	INDEX CALL	0	0	2078	2078
INDEX PUT	-128642	-22883	361452	490094	INDEX PUT	-10700	13528	403823	414523
STK FUT	6714	44653	564911	558197	STK FUT	-19906	-20715	-2918061	-2898155
CLIENTS	TODAY	PREV DAY	NET	Net 1 Day Ago	PRO	TODAY	PREV DAY	NET	Net 1 Day Ago
INDEX FUT	17776	-12610	56002	38226	INDEX FUT	-10595	6578	10444	21039
INDEX CALL	18948	-104525	-143286	-162234	INDEX CALL	35456	84781	-23073	-58529
INDEX PUT	173050	48554	-788577	-961627	INDEX PUT	-33708	-39199	23302	57010
STK FUT	13900	-5781	1951201	1937301	STK FUT	-708	-18157	401949	402657



Disclaimer & Disclosures:

Axis Securities Limited is a subsidiary company of Axis Bank Ltd. Axis Bank Ltd. is a listed public company and one of India's largest private sector bank and has its various subsidiaries engaged in businesses of Asset management, NBFC, Merchant Banking, Trusteeship, Venture Capital, Stock Broking, the details in respect of which are available on www.axisbank.com.

Axis Securities Limited, is registered as a

- . Stock Broker, Depository Participant, Portfolio Manager, Investment Adviser and Research Analyst with Securities and Exchange Board of India
- Corporate Agent with Insurance Regulatory and Development Authority of India
- · Point of Presence with Pension Fund Regulatory and Development Authority
- · Distributor for Mutual Funds with AMFI

Registration Details:

SEBI Single Reg. No.- NSE, BSE,MSEI, MCX & NCDEX – INZ000161633 | SEBI Depository Participant Reg. No. IN-DP-403-2019 | Portfolio Manager Reg. No. INP000000654 | Investment Advisor Reg No. INA000000615 | SEBI-Research Analyst Reg. No. INH000000297 | IRDA Corporate Agent (Composite) Reg. No. CA0073 | PFRDA – POP Reg. No. POP387122023 | Mutual Fund Distributor ARN- 64610.

Compliance Officer Details: Name - Mr. Jatin Sanghani, Tel No. - 022-68555574, Email id - compliance.officer@axisdirect.in.

Registered Office Address - Axis House, 8th Floor, Wadia International Centre, P.B. Marg, Worli, Mumbai-400025.

Corporate Office Address – Axis Securities Limited, Unit No.002 A, Ground Floor, Agastya Corporate Park- Piramal Realty, Near Phoenix Market City Mall, Kurla (W), Mumbai – 400070

Administrative office address: Aurum Q Parć, Q2 Building, Unit No. 1001, 10th Floor, Level – 6, Plot No. 4/1 TTC, Thane – Belapur Road, Ghansoli, Navi Mumbai, Pin Code – 400710.

In case of any grievances please call us at 022-40508080 or write to us helpdesk@axisdirect.in.

We hereby declare that our activities were neither suspended nor we have defaulted with any stock exchange authority with whom we are registered in last five years. However, SEBI, Exchanges, Clearing Corporations and Depositories etc. have conducted the routine inspection and based on their observations have issued advise/warning/show cause notices/deficiency letters/ or levied penalty or imposed charges for certain deviations observed in inspections or in normal course of business, as a Stock Broker / Depository Participant/Portfolio Manager. We have not been debarred from doing business by any Stock Exchange / SEBI or any other authorities; nor has our certificate of registration been cancelled by SEBI at any point of time.

Investments in securities market are subject to market risks. Read all the related documents carefully before investing.

By referring to any particular sector, Axis Securities does not provide any promise or assurance of favourable view for a particular industry or sector or business group in any manner.

Registration granted by SEBI, membership of BASL (in case of IAs) and certification from NISM in no way guarantee performance of the intermediary or provide any assurance of returns to investors. None of the research recommendations promise or guarantee any assured, minimum or risk-free return to the investors. Our research should not be considered as an advertisement or advice, professional or otherwise. This research report and its respective content by Axis Securities made available on this page or otherwise do not constitute an offer to sell or purchase or subscribe for any securities or solicitation of any investments or investment services for the residents of Canada and / or USA or any jurisdiction where such an offer or solicitation would be illegal.

Subject company(ies) may have been client during twelve months preceding the date of distribution of the research report. Derivatives are a sophisticated investment device. The investor is requested to take into consideration all the risk factors before actually trading in derivative contracts.

Past performance should not be taken as an indication or guarantee of future performance, and no representation or warranty, express or implied, is made regarding future performance. Information, opinions and estimates contained in this report reflect a judgment of its original date of publication by ASL and are subject to change without notice. The price, value of and income from any of the securities or financial instruments mentioned in this report can fall as well as rise. The value of securities and financial instruments is subject to exchange rate fluctuation that may have a positive or adverse effect on the price or income of such securities or financial instruments.

The information and opinions in this report have been prepared by Axis Securities and are subject to change without any notice. The report and information contained herein is strictly confidential and meant solely for the selected recipient and may not be altered in any way, transmitted to, copied or distributed, in part or in whole, to any other person or to the media or reproduced in any form, without prior written consent of Axis Securities. The report must not be used as a singular basis of any investment decision. The views herein are of a general nature and do not consider the risk appetite, investment objective or the particular circumstances of an individual investor. The investor is requested to take into consideration all the risk factors including their financial condition, suitability to risk return profile and the like and take professional advice before investing.

While we would endeavor to update the information herein on a reasonable basis, Axis Securities is under no obligation to update or keep the information current. Also, there may be regulatory, compliance or other reasons that may prevent Axis Securities from doing so. Non-rated securities indicate that rating on a particular security has been suspended temporarily and such suspension is in compliance with applicable regulations and/or Axis Securities policies, in circumstances where Axis Securities might be acting in an advisory capacity to this company, or in certain other circumstances.



Disclaimer & Disclosures:

This report is based on information obtained in good faith from public sources and sources believed to be reliable, but no independent verification has been made nor is its accuracy or completeness guaranteed. This report and information herein is solely for informational purpose and shall not be used or considered as an offer document or solicitation of offer to buy or sell or subscribe for securities or other financial instruments. Though disseminated to all the customers simultaneously, not all customers may receive this report at the same time. Axis Securities will not treat recipients as customers by virtue of their receiving this report. Nothing in this report constitutes investment, legal, accounting and tax advice or a representation that any investment or strategy is suitable or appropriate to your specific circumstances. The securities discussed and opinions expressed in this report may not be suitable for all investors, who must make their own investment decisions, based on their own investment objectives, financial positions and needs of specific recipient. This may not be taken in substitution for the exercise of independent judgment by any recipient. The recipient should independently evaluate the investment risks. The value and return on investment may vary because of changes in interest rates, foreign exchange rates or any other reason. Axis Securities accepts no liabilities whatsoever for any loss or damage of any kind arising out of the use of this report. Past performance is not necessarily a guide to future performance. Investors are advised to see Risk Disclosure Document to understand the risks associated before investing in the securities markets. Actual results may differ materially from those set forth in projections. Forward-looking statements are not predictions and may be subject to change without notice. Axis Securities or its associates might have managed or co-managed public offering of securities for the subject company or might have been mandated by the subject company for any other assignment in the past twelve months. Axis Securities or its associates might have received any compensation from the companies mentioned in the report during the period preceding twelve months from the date of this report for services in respect of managing or co-managing public offerings, corporate finance, investment banking or merchant banking, brokerage services or other advisory service in a merger or specific transaction. Axis Securities or its associates might have received any compensation for products or services other than investment banking or merchant banking or brokerage services from the companies mentioned in the report in the past twelve months. Axis Securities encourages independence in research report preparation and strives to minimize conflict in preparation of research report. Axis Securities or its associates or its analysts did not receive any compensation or other benefits from the companies mentioned in the report or third party in connection with preparation of the research report. Accordingly, neither Axis Securities nor Research Analysts and / or their relatives have any material conflict of interest at the time of publication of this report. Please note that Axis Securities has a proprietary trading desk. This desk maintains an arm's length distance with the Research team and all its activities are segregated from Research activities. The proprietary desk operates independently, potentially leading to investment decisions that may deviate from research views.

Compensation of our Research Analysts is not based on any specific merchant banking, investment banking or brokerage service transactions.

Research Analyst may have served as an officer, director or employee of subject company(ies). Axis Securities or Research Analysts or their relatives do not own 1% or more of the equity securities of the Company mentioned in the report as of the last day of the month preceding the publication of the research report. Since associates of Axis Securities and Axis Securities as an entity are engaged in various financial service businesses, they might have financial interests or actual/beneficial ownership of one percent or more or other material conflict of interest in various companies including the subject company/companies mentioned in this report. Axis Securities may have issued other reports that are inconsistent with and reach different conclusion from the information presented in this report. Certain transactions including those involving futures, options and other derivatives as well as non-investment grade securities - involve substantial risk and are not suitable for all investors. Reports based on technical analysis centres on studying charts of a stock's price movement and trading volume, as opposed to focusing on a company's fundamentals and as such, may not match with a report on a company's fundamentals.

We and our affiliates/associates, officers, directors, and employees, Research Analyst(including relatives) worldwide may: (a) from time to time, have long or short positions in, and buy or sell the securities thereof, of company (ies) mentioned herein or (b) be engaged in any other transaction involving such securities and earn brokerage or other compensation or act as a market maker in the financial instruments of the subject company/company (ies) discussed herein or act as advisor or lender / borrower to such company (ies) or have other potential/material conflict of interest with respect to any recommendation and related information and opinions at the time of publication of Research Report or at the time of public appearance. Axis Securities may have proprietary long/short position in the above mentioned scrip(s) and therefore may be considered as interested. This should not be construed as invitation or solicitation to do business with Axis Securities. Axis Securities is also a Portfolio Manager. Portfolio Management Team (PMS) takes its investment decisions independent of the PCG research and accordingly PMS may have positions contrary to the PCG research recommendation.

List of Research Analyst

Sr. No	Name	Designation	E-mail
1	Rajesh Palviya	SVP Research (Head Technical & Derivatives)	rajesh.palviya@axissecurities.in
2	Hemang Gor	Derivative Analyst	hemang.gor@axissecurities.in
3	Rahil Vora	Derivative Analyst	rahil.vora@axissecurities.in



